LADYBUG LANDING PIN

DESIGNED BY MARY COSGROVE

Materials needed:

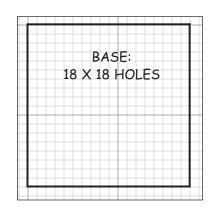
- · QuickCount® 10-count plastic canvas by Uniek
- · Kreinik Heavy (#32) Braid in 003 Red, 005HL Black Hi Lustre
- Kreinik 1/8" Ribbon in 100HL White Hi Lustre, 021 Copper
- DMC embroidery floss in 3818 Ult Dk Emerald, 3032 Mocha Brown
- Fabri-Tac[™] Permanent Adhesive by Beacon[™]
- · Whimsy Glass Beads by Wichelt Imports: five red (#5016)
- Scissors
- · Plastic canvas needle (No. 18)
- · Backing material such as fabric, perforated paper, card stock
- Pinback

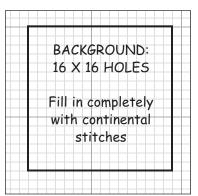
Instructions:

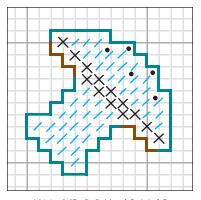
1. Cut canvas according to graphs, and as follows:

BASE: 18 x 18 holes MUSHROOM: 12 x 12 holes BACKGROUND: 16 x 16 holes LADYBUG: 6 x 7 holes

- 2. Using six strands of DMC 3818, work the background piece completely in continental stitches. Overcast the edges.
- 3. Work the mushroom in 1/8" Ribbon 100HL in continental stitches. Using three strands of DMC 3032, add cross stitches as indicated. Matching colors, overcast edges of mushroom with White Hi Lustre, one stitch/hole and 2 stitches/hole of 3032.
- 4. Holding background piece like a diamond, tack top and bottom edges of the mushroom to the background, 1/2" from the top corner, with White Hi Lustre 1/8" Ribbon.
- 5. Using Red Heavy Braid in continental stitches and Black Hi Lustre Heavy Braid in cross and back stitches, work ladybug. Matching colors, overcast the edges. Tack the left side of the ladybug to the mushroom and the bottom right side of the ladybug to the background with red Heavy Braid.
- 6. Using three strands of DMC 3818, whipstitch the background to the unstitched base, leaving one hole around all edges.
 - 7. Overcast edges of base with Kreinik 1/8" ribbon in 021 Copper.
- 8. Glue five red Whimsy Glass Beads to the top of the mushroom at (•). Glue backing material to back of pin. Glue pinback to center of backing material.

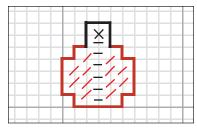






MUSHROOM: 12 X 12 — 1/8" Ribbon 100HL

- DMC 3032
 - Beads



LADYBUG: 6 X 7 HOLES

- Heavy Braid 003
- Heavy Braid 005HL

[©] Copyright 2003 Kreinik. This chart may be reproduced but not sold. Kreinik Consumer Information: 1-800-537-2166.